

# Overview

Sri Lanka is currently experiencing an unprecedented economic crisis. Faced with the shortages of foreign currency to meet even the basic requirements of the country, Sri Lanka announced a standstill of servicing of affected external public debts, for an interim period, pending an orderly and consensual restructuring of those obligations in a manner consistent with an economic adjustment programme through an Extended Fund Facility (EFF), supported by the International Monetary Fund (IMF). Following extensive discussions, Sri Lanka reached a Staff Level Agreement (SLA) with the IMF in September, 2022 towards restoring macroeconomic stability and debt sustainability. Successful approval of the EFF programme by the IMF will also help to secure additional foreign financing from International Financial Institutions (IFIs). In this regard, publishing a public debt bulletin will ensure the Government's commitment to transparency, accountability and free accessibility to information by the international organizations and the general public.

Public Debt in Sri Lanka consists of Domestic Debt, External Debt, of which also includes project/programme loans obtained from bilateral and multilateral creditors on concessionary terms as well as commercial debt. The Government-guaranteed debt and borrowings of the Central Bank of Sri Lanka (CBSL) are also a part of Sri Lanka's total public debt. Table 1 depicts a summary of Sri Lanka's Public Debt.

	USD mil	lion	
Category	End 2021*	End Sep 2022**	
Government Debt	93,781.7	76,547.0	
Domestic Debt	50,467.3	35,846.7	
LKR Denominated	47,476.9	34,163.6	
FX Denominated	2,990.4	1,683.1	
External Debt	35,892.0	35,052.1	
Project/Program Loan	20,619.2	20,312.5	
Bilateral	11,163.0	10,813.9	
Multilateral	9,456.2	9,498.5	
Commercial	15,272.8	14,739.	
ISB	13,050.0	12,550.0	
Term Financing Facilities	2,222.8	2,189.6	
Guaranteed Debt	7,422.4	5,648.2	
LKR Denominated	2,813.1	1,651.6	
FX Denominated	4,609.3	3,996.6	
Central Bank	3,561.0	5,128.1	
Multilateral	1,264.6	1,084.7	
SWAP Facilities	1,773.8	2,021.3	
ACU Liabilities	522.6	2,022.1	
Total	97,342.7	81,675.1	

## Table 1: Summary of Sri Lanka's Public Debt as at 30th Sep 2022 (Provisional)

Note

Unpaid principal due to interim debt standstill policy on 12th April 2022 are included

\*For conversion different currencies into USD, the exchange rates as at 31st December 2021 have been used

\*\*For conversion different currencies into USD, the exchange rates as at 30th September 2022 have been used

### Table 2: Domestic Debt

Course	Outstanding Debt (in USD)			
Source	31-12-2021	30-09-2022		
Treasury Bills	11,328,985,242	10,039,660,836		
Treasury Bonds	34,614,559,698	23,205,266,134		
Rupee Loans	120,179,331	66,376,412		
Sri Lanka Development Bonds	2,295,410,000	1,288,231,287		
Local Loans in Foreign Currency - FCBU	695,000,000	394,852,226		
Suhurupaya Loan Account of Ministry of Defence	25,545,973	12,541,628		
Treasury Bond Account (Active Liability Management Act)	149,675,354	82,667,401		
Retirement Gratuity Loan Account	264,400,023	137,612,271		
Domestic Term Loan Facility	224,513,031	-		
Advance from the CBSL Monitory Law Act	749,019,379	619,454,121		
Total	50,467,288,031	35,846,662,316		

#### Note

Foreign Currency Banking Unit -Project loans not included

\*For conversion different currencies into USD, the exchange rates as at 31st December 2021(200.4338) have been used

\*\*For conversion different currencies into USD, the exchange rates as at 30th September 2022 (363.90) have been used

## Central Government External Debt

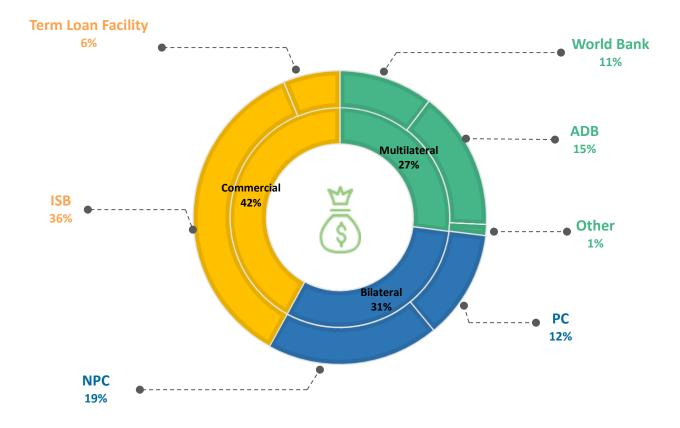
Total Central Government external debt on creditor category as at the end of September, 2022 amounted to USD 35.05 billion. The source-wise composition of external debt is depicted in the Table 3: Table 3: Composition of Central Government External Debt – Sep. 2022

Central Government External Debt (USD million)	35,052
Multilateral	9,499
Bilateral	10,814
РС	4,174
NPC	6,640
Commercial	14,740

#### Notes

PC (Japan, France, Korea, Germany, USA, Spain, Russia, Sweden, Australia, Canada, Austria, UK, Belgium, Denmark, Netherlands)

NPC- China, India, Saudi Arabia, Kuwait, Hungary, Iran, Pakistan



Commercial debt represented a significant portion of Central Government external debt which amounted to 42 percent followed by the bilateral debt (31 percent) and multilateral debt (27 percent). About 85 percent of the Commercial category debt consisted of International Bond Issuances (ISBs) and the rest from Term Financing Facilities (Syndicated Loans). The World Bank and the Asian Development Bank were the major multilateral creditors representing over 95 percent of the total multilateral debt. Under Bilateral debt, more than 60 percent of its debt represented by non-Paris Club countries while about 12 percent from Paris Club countries. 
 Table 4: Country-wise Central Government External Debt Stock as of the end September 2022

Creditor Country/Agency	Debt Outstanding (incl. unpaid Principal)	Unpaid Principal as of end September 2022		
	in USD Mn	in USD Mn		
	25.052	1 642		
Central Government Debt	35,052	1,643		
Multilateral	9,499	-		
World Bank	3,669	-		
IFAD	158	-		
ADB	5,391	-		
NDF	14	-		
OFID	121	-		
EIB	100	-		
AIIB	46	-		
Bilateral	10,814	552		
Japan	2,464	72.8		
France	384	23.0		
Korea	277	6.1		
Germany	181	7.8		
USA	133	13.4		
Spain	88	3.8		
Russia	35	11.8		
Sweden	35	5.8		
Australia	25	6.3		
Canada	18	1.4		
Austria	95	4		
UK	190	20		
Belgium	9	2		
Denmark	29.7	2.8		
Netherlands	210.2	16.5		
China	4,678	282.9		
India	1,652	40.0		
Saudi Arabia	138	6.3		
Kuwait	95	3.9		
Hungary	43	1.4		
Iran	33	20.2		
Pakistan	2	1.4		
Commercial	14,740	1,091		
ISBs	12,550	1,000		
Term Financing Facilities (China)	2,190	91		

4

Creditor Country/Agency	Debt Outstanding (incl. Unpaid Principal )	Unpaid Principal as of end September 2022
	in USD million	in USD million
Central Government External Debt	35,052	1,643
Bi-lateral	10,814	552
Government of Japan	2,464	72.8
Government of France	56	2.5
Government of Korea	277	6.1
Government of Germany	181	7.8
Government of USA	85	9.8
Government of Spain	71	1.4
Government of Russia	35	11.8
Government of Canada	18	1.4
AB Svensk Export Credit (Sweden)	35	5.8
Agence Francaise De Dev.(France)	149	8.8
Calyon Credit Agricole CIB (France)	178.5	11.7
ANZ Investment Bank (Australia)	18.1	5.7
Banco Bilbao Vizcaya Argentaria (Spain)	17.1	2.4
Bank Austria Creditanstalt AG (Austria)	10	2.0
Raiffesen Zentral Bank (Austria)	32.9	0.4
UniCredit Bank (Austria)	44.1	1.1
Standard Chartered Bank(UK)	4.4	0.0
Deutsche Bank AG (UK)	132.4	10.6
Export Finance & Insurance Corporation (Australia)	6.9	0.7
Erste Bank (Austria)	8.5	0.0
Fortis Bank NV/Fortis Banque SA(Belgium)	1.7	0.6
KBC Bank of Belgium	5.0	0.8
BNP Paribas-Belgium	2.2	0.1
The Riggs National Bank (USA)	7.5	0.7
Export Import Bank, USA	40.1	2.9
ING Bank (Netherlands)	34.8	0.0
Co-op Centrale Raiffeisen (Netherlands)	175.4	16.5
Export Import Bank - Hungary	42.8	1.4
HSBC	206.3	14.9
China Development Bank	535.2	56.4
Government of China	14.0	0.0
EXIM Bank - China	4,005.8	223.5
Exim Bank - India	1,337.3	37.2
State Bank of India	300.0	0.0
Government of India	14.4	2.7
Saudi Fund For Arab Economic Development	137.9	6.3
Government of Kuwait	94.6	3.9
Government of Pakistan	2.1	1.4
Export Development Bank of Iran	32.9	20.2
Multilateral	9,499	-
World Bank	3,669	-
International Fund for Agricultural Development	158	-
Asian Development Bank (ADB)	5,391	-
Nordic Development Fund (NDF)	14	-

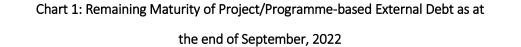
Table 5: Creditor-wise Central Government External Debt Stock as of the end September 2022

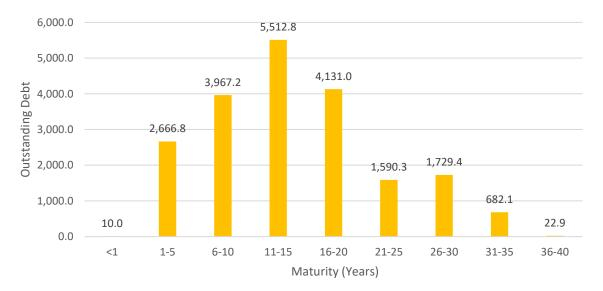
OPEC Fund for International Development (OFID)	121	-
European Investment Bank (EIB)	100	-
Asian Infrastructure Investment Bank (AIIB)	46	-
Commercial	14,740	1,091
International Sovereign Bond Issuances	12,550	1,000
Term Financing Facilities - China Development Bank	2,189.6	90.9
Total	35.052	1 643

## **Government Guaranteed Debt**

Government guarantees are issued to the State Owned Enterprises (SOEs) which enable them to borrow money as primary borrowers.

A list of guaranteed debt as of the end of September, 2022 is shown as Annexure 1



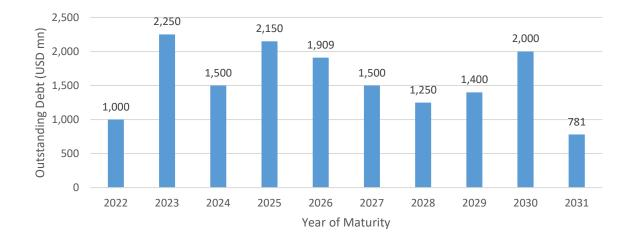


## Table 6: Maturity Structure of ISBs

Date of Issuance	Amount (USD Mn)	Interest Rate (%)	Tenure (Years)	Maturity Date
25/07/2012	1,000	5.88	10	25/07/2022
06/03/2015	650	6.13	10	06/03/2025
11/03/2015	1,500	6.85	10	11/03/2025
18/07/2016	1,000	6.83	10	18/08/2026
05/11/2017	1,500	6.20	10	05/11/2027
18/04/2018	1,250	5.75	5	18/04/2023

18/04/2018	1,250	6.75	10	18/07/2028
14/03/2019	1,000	6.85	5	14/03/2024
14/03/2019	1,400	7.85	10	14/03/2029
28/06/2019	500	6.35	5	28/06/2024
28/06/2019	1500	7.55	10	28/06/2029

## Chart 2: Maturity Structure of Commercial Borrowings (ISB and Term Financing Facilities)





## Annexure 1: The Outstanding List of Treasury Guarantees Issued by the General Treasury up to 30.09.2022

S.N	Name of the	Name of the	Va	alue of the Tre	asury Guaran	itees	Date of	Date of	Outstand	ing Amount -	Capital as at 30	.09.2022
ο	Institution	Bank or Institution	US\$ Mn.	Euro Mn.	J.Yen Mn.	Rs. Mn.	Issue	Expiry	US\$ Mn.	Euro Mn.	J.Yen Mn.	Rs. Mn.
1	Urban Development Authority	National Savings Bank				2,770.00	6-Nov-09	5-Nov-24				562.00
2	Road Development Authority	Commercial Bank				829.25	1-Sep-11	31-Mar-30				829.25
3	General Sir John Kotelawala Defence University	Bank of Ceylon				85.00	29-Aug-11	31-Dec-26				24.52
4	Road Development Authority	People's Bank				1,291.08	14-Mar-12	20-Apr-30				1,291.08
5	Road Development Authority	People's Bank				785.39	21-Mar-12	28-Apr-30				785.39
6	Road Development Authority	People's Bank				4,647.57	21-Mar-12	02-May-30				4,647.57
7	Road Development Authority	People's Bank				1,656.01	21-Mar-12	02-May-30				1,656.01
8	Road Development Authority	National Savings Bank				1,600.33	31-Dec-20	01-Apr-32				1,600.33
9	Road Development Authority	Commercial Bank				840.62	15-Nov-12	31-Mar-30				840.62
10	Road Development Authority	Commercial Bank				873.27	26-Dec-12	31-Mar-30				873.27
11	Road Development Authority	Hatton National Bank				1,386.37	28-Dec-12	01-Apr-32				1,386.37
12	Road Development Authority	National Savings Bank				891.41	31-Dec-20	01-Apr-32				891.41
13	Road Development Authority	DFCC Bank				367.32	31-Dec-12	31-Mar-30				367.32
14	Road Development Authority	Hatton National Bank				2,283.87	14-May-13	01-Apr-32				2,283.87



15	General Sir John Kotelawala Defence University	Bank of Ceylon	750.00	7-Jun-13	30-Jun-28	198.78
16	Road Development Authority	Hatton National Bank	1,301.55	11-Jul-13	01-Apr-34	1,301.55
17	Road Development Authority	Hatton National Bank	1,323.38	11-Jul-13	01-Apr-34	1,323.38
18	Road Development Authority	Hatton National Bank	734.21	5-Aug-13	01-Apr-34	734.21
19	Road Development Authority	Hatton National Bank	1,769.27	5-Aug-13	01-Apr-34	1,769.27
20	Road Development Authority	National Savings Bank	1,541.38	31-Dec-20	01-Apr-34	1,541.38
21	Road Development Authority	Hatton National Bank	1,147.84	30-Aug-13	01-Apr-34	1,147.84
22	Road Development Authority	National Savings Bank	325.86	31-Dec-20	01-Apr-32	325.86
23	Road Development Authority	National Savings Bank	1,178.22	31-Dec-20	01-Apr-34	1,178.22
24	Road Development Authority	National Savings Bank	1,510.58	31-Dec-20	01-Apr-34	1,510.58
25	Road Development Authority	National Savings Bank	2,538.76	31-Dec-20	01-Apr-34	2,538.76
26	Road Development Authority	National Savings Bank	1,214.30	31-Dec-20	01-Apr-34	1,214.30
27	Road Development Authority	National Savings Bank	1,062.50	31-Dec-20	01-Apr-32	1,062.50
28	Road Development Authority	National Savings Bank	1,196.73	31-Dec-20	01-Apr-34	1,196.73
29	Road Development Authority	National Savings Bank	2,556.02	31-Dec-20	01-Apr-34	2,556.02
30	Road Development Authority	Hatton National Bank	838.28	28-Nov-13	01-Apr-34	838.28
31	Road Development Authority	Hatton National Bank	1,018.01	28-Nov-13	01-Apr-34	1,018.01
32	Road Development Authority	Hatton National Bank	357.14	28-Nov-13	01-Apr-34	357.14
33	Road Development Authority	Hatton National Bank	4,786.43	28-Nov-13	01-Apr-34	4,786.43



34	Road Development Authority	Hatton National Bank	1,292.84	28-Nov-13	01-Apr-34	1,292.84
	National School of					
35	Business Management Limited	Bank of Ceylon	8,600.00	18-Dec-13	31-Dec-28	7,145.00
36	Road Development Authority	DFCC Bank	529.19	27-Dec-13	31-Mar-32	529.19
37	Road Development Authority	Hatton National Bank	1,492.31	27-Dec-13	01-Apr-34	1,492.31
38	Road Development Authority	National Savings Bank	2,935.67	31-Dec-20	01-Apr-34	2,935.67
39	Road Development Authority	National Development Bank PLC	4,282.29	11-Feb-14	01-Apr-34	4,282.29
40	Road Development Authority	National Development Bank PLC	560.41	13-Feb-14	01-Apr-34	560.41
41	Road Development Authority	National Savings Bank	5,217.03	31-Dec-20	01-Apr-34	5,217.03
42	Road Development Authority	National Development Bank PLC	693.93	14-Mar-14	01-Apr-34	693.93
43	Road Development Authority	National Savings Bank	1,350.00	31-Dec-20	01-Apr-34	1,350.00
44	Road Development Authority	National Development Bank PLC	376.74	25-Mar-14	01-Apr-34	376.74
45	Road Development Authority	Hatton National Bank	401.65	25-Mar-14	01-Apr-34	401.65
46	Road Development Authority	Commercial Bank	544.11	3-Apr-14	31-Mar-34	544.11
47	Road Development Authority	National Savings Bank	2,397.94	31-Dec-20	01-Apr-34	2,397.94
48	Road Development Authority	National Savings Bank	677.25	31-Dec-20	01-Apr-34	677.25
49	Road Development Authority	National Savings Bank	1,113.19	31-Dec-20	01-Apr-34	1,113.19
50	Road Development Authority	National Savings Bank	947.84	31-Dec-20	01-Apr-34	947.84



51	Road Development	National			31-Dec-20	01-Apr-35		
	Authority	Savings Bank		713.50		•		 713.50
52	Road Development	National			31-Dec-20	01-Apr-35		
	Authority	Savings Bank		1,279.16				 1,279.16
53	Road Development	National			31-Dec-20	01-Apr-35		
55	Authority	Savings Bank		1,718.35	51 DC0 20	01 /\pi 35		 1,718.35
54	Road Development	Commercial			15-Jul-14	31-Mar-34		
54	Authority	Bank		1,668.68	13-Jui-14	51-10101-54		1,668.68
55	Road Development	National			21 Dec 20	01 4 mm 25		
55	Authority	Savings Bank		1,451.49	31-Dec-20	01-Apr-35		1,451.49
	Road Development	National				<u></u>		
56	Authority	Savings Bank		319.76	31-Dec-20	01-Apr-35		319.76
	Road Development	National						
57	Authority	Savings Bank		1,059.03	31-Dec-20	01-Apr-34		1,059.03
	Road Development	National						 _,
58	Authority	Savings Bank		787.27	31-Dec-20	01-Apr-34		787.27
	Road Development	National		,,,,,,,,,,,,,,,,,,,,,,,,,,,,,,,,,,,,,,,				 ,0,.2,
59	Authority	Savings Bank		1,229.27	31-Dec-20	01-Apr-35		1,229.27
		National		1,229.27				1,229.27
60	Road Development			744.02	31-Dec-20	01-Apr-34		744.02
	Authority	Savings Bank		744.83		-		 744.83
	Road Development	National						
61	Authority	Development		385.83	26-Aug-14	01-Apr-34		385.83
	-	Bank PLC						 
62	Road Development	People's Bank			22-Sep-14	30-Sep-27		
02	Authority	•	44.71		22 300 14	50 Scp 27	19.40	 
63	Road Development	National			31-Dec-20	01-Apr-35		
05	Authority	Savings Bank		1,108.00	31-Dec-20	01-Api-55		1,108.00
	Sri Lanka Land							
~ •	Reclamation &	National						1,734.58
64	Development	Savings Bank		2,000.00	26-Sep-14	31-Oct-28		·
	Corporation	0		,				
	Sri Lanka Land							
	Reclamation &	National						
65	Development	Savings Bank		1,500.00	13-Jul-15	31-Oct-28		
	Corporation	Savings Bank		1,500.00				
	National Water							
66	Supply & Drainage	Bank of Ceylon			12-Nov-14	31-May-29		1,002.99
00		Ballk OF CEVION		1,148.06	12-1000-14	SI-IVIAY-29		1,002.99
	Board							



67	National Water Supply & Drainage Board	Bank of Ceylon		2,792.07	14-Nov-14	30-Nov-29		2,557.05
68	National Water Supply & Drainage Board	National Development Bank PLC		2,800.00	9-Dec-14	31-Dec-29		2,373.63
69	National Water Supply & Drainage Board	DFCC Bank		2,900.00	9-Dec-14	31-Dec-29		2,458.39
70	National Water Supply & Drainage Board	Bank of Ceylon		3,041.00	30-Dec-14	30-Jun-29		4,001.25
71	National Water Supply & Drainage Board	Bank of Ceylon		1,870.50	31-May-16	30-Jun-29		
72	Airport & Aviation Services (Sri Lanka) Limited	Japan International Coorporation Agency (JICA)	28,969.00		28-Mar-12	28-Mar-52	15,909.75	
73	Airport & Aviation Services (Sri Lanka) Limited	Japan International Coorporation Agency (JICA)	45,428.00		9-May-16	09-May-56	**	
74	National Water Supply & Drainage Board	Bank of Ceylon		1,500.00	28-Jul-14	31-Jan-30		2,359.87
75	National Water Supply & Drainage Board	Bank of Ceylon		1,500.00	3-Jun-16	31-Jan-30		
76	Ceylon Electricity Board	People's Bank		3,850.08	29-Apr-15	30-Apr-23		845.84
77	National Water Supply & Drainage Board	National Development Bank PLC		1,074.13	29-Sep-15	31-Dec-30		1,677.21
78	National Water Supply & Drainage Board	National Development Bank PLC		2,506.30	21-Feb-19	31-Dec-30		
79	National Water Supply & Drainage Board	Bank of Ceylon		1,015.00	28-Jan-16	30-Jul-30		1,257.18



80	National Water Supply & Drainage Board	Bank of Ceylon		485.03	22-Jan-21	30-Jul-30			
81	National Water Supply & Drainage Board	Bank of Ceylon		2,890.00	4-Mar-16	15-Sep-30			2,895.47
82	National Water Supply & Drainage Board	Bank of Ceylon		847.66	29-Jan-21	15-Sep-30			
83	National Water Supply & Drainage Board	Bank of Ceylon		948.00	4-Mar-16	15-Sep-30			980.83
84	National Water Supply & Drainage Board	Bank of Ceylon		33.00	16-Nov-20	15-Sep-30			
85	Telecommunication s Regulatary Commission of Sri Lanka	Exim Bank of China	88.66		18-May-13	31-Jul-26	18.50		
86	National Water Supply & Drainage Board	Bank of Ceylon		3,014.83	29-Sep-15	31-Mar-30			
87	National Water Supply & Drainage Board	Bank of Ceylon		3,936.67	24-May-16	31-Mar-30			6,605.82
88	National Water Supply & Drainage Board	Bank of Ceylon		1,141.36	7-Oct-19	31-Mar-30			
89	National Water Supply & Drainage Board	Bank of Ceylon		300.00	29-Jul-16	31-Jan-31			292.46
90	National Water Supply & Drainage Board	Bank of Ceylon		454.79	21-Feb-19	31-Jan-31			
91	National Water Supply & Drainage Board	People's Bank		397.00	29-Jul-16	31-Jul-31			387.68



92	National Water Supply & Drainage Board	DFCC Bank			937.87	16-Aug-16	11-Jul-31			
93	National Water Supply & Drainage Board	DFCC Bank			1,358.98	6-Nov-17	11-Jul-31			2,796.90
94	National Water Supply & Drainage Board	DFCC Bank			829.40	4-Jan-19	11-Jul-31			
95	National Water Supply & Drainage Board	Bank of Ceylon	29.10			31-Aug-16	28-Feb-31			4,414.47
96	National Water Supply & Drainage Board	Bank of Ceylon	16.20			31-Aug-16	28-Feb-31			2,308.75
97	National Water Supply & Drainage Board	Exim Bank of India	164.90			28-Sep-16	28-Sep-31	91.75		
98	National Water Supply & Drainage Board	Exim Bank of India	91.80			28-Sep-16	28-Sep-31	60.95		
99	National Water Supply & Drainage Board	China Development Bank	48.77			9-Sep-16	20-Mar-32	150.08		
100	National Water Supply & Drainage Board	Bank of Ceylon	34.43			28-Nov-16	28-Nov-31			5,184.40
101	National Water Supply & Drainage Board	Hatton National Bank		23.42		9-Dec-16	14-Dec-30			3,234.72
102	National Water Supply & Drainage Board	People's Bank			560.97	13-Feb-17	13-Feb-32			560.97
103	Airport & Aviation Services (Sri Lanka) Limited	Hongkong & Shanghai Banking Co.Ltd.	44.14			1-Mar-17	01-Mar-32	29.50		
104	Road Development Authority	National Savings Bank			11,200.00	31-Dec-20	1-Apr-35			11,200.00



105	Road Development Authority	National Savings Bank			7,500.00	31-Dec-20	01-Apr-35			7,500.00
106	National Water Supply & Drainage Board	Bank of Ceylon	9.67			19-Oct-17	23-Oct-32			1,559.78
107	National Water Supply & Drainage Board	Bank of Ceylon	18.10			19-Oct-17	23-Oct-32			3,047.87
108	National Water Supply & Drainage Board	China Development Bank	13.70			21-Aug-17	21-Aug-42	40.50		
109	Road Development Authority	Sampath Bank			14,500.00	20-Dec-17	31-Dec-32			13,840.91
110	Ceylon Electricity Board	Asian Development Bank	90.00			29-Jun-17	15-May-41	44.43		
111	Ceylon Electricity Board	Asian Development Bank	150.00			10-Jul-17	15-Nov-41	96.99		
112	Road Development Authority	Bank of Ceylon			1,387.00	24-Jan-18	31-Jan-33			1,051.18
113	National Water Supply & Drainage Board	UniCredit Bank Austria AG		50.6		28-Mar-18	31-Aug-29		34.13	
114	National Water Supply & Drainage Board	People's Bank		7.62		6-Apr-18	10-Apr-33			1,246.70
115	State Development and Construction Corporation	Bank of Ceylon			1,126.81	8-Jun-18	11-Jun-33			990.60
116	State Engineering Corporation	Bank of Ceylon			1,280.26	30-Jun-18	30-Jun-33			1,999.99
117	State Engineering Corporation	Bank of Ceylon			719.74	22-Oct-18	30-Jun-33			
118	Ceylon Electricity Board	Asian Development Bank	160.00			22-Nov-17	15-Sep-37	130.94		
119	National Water Supply & Drainage Board	People's Bank			128.32	13-Jul-18	31-Jul-33			128.37



120	State Engineering Corporation	Bank of Ceylon			300.00	6-Aug-18	8-Aug-28				300.00
121	Ceylon Petroleum Corporation	People's Bank	7.73			31-Aug-18	15-Sep-31	6.95			
122	State Printing Corporation	People's Bank			185.00	7-Sep-18	15-Sep-23				30.83
123	Ceylon Shipping Corporation Ltd	People's Bank	71.91			7-Sep-18	3-Jun-34	56.80			
124	Road Development Authority	Bank of Ceylon			10,000.00	13-Aug-18	15-Aug-33			L	
125	Road Development Authority	Bank of Ceylon			5,766.52	3-Sep-18	15-Aug-33				
126	Road Development Authority	Bank of Ceylon			4,150.00	11-Sep-18	15-Aug-33				22,000.00
127	Road Development Authority	Bank of Ceylon			1,854.99	17-Sep-18	15-Aug-33				
128	Road Development Authority	Bank of Ceylon			228.49	9-Apr-19	15-Aug-33				
129	National Water Supply & Drainage Board	Bank of Ceylon			382.24	25-Sep-18	15-Sep-33				382.24
130	Building Materials Corporation Ltd	Bank of Ceylon			500.00	22-Oct-18	19-Oct-33				500.00
131	Road Development Authority	Bank of Ceylon			5,000.00	12-Dec-18	20-Dec-33				9,000.00
132	Road Development Authority	Bank of Ceylon			4,000.00	28-Dec-18	20-Dec-33				
133	National Water Supply & Drainage Board	ING Bank, NV of Netherlands		12.3		12-Dec-18	4-Jul-23		3.86		
134	National Water Supply & Drainage Board	ING Bank, NV of Netherlands		70.7		12-Dec-18	03-Oct-33		56.01		
135	Road Development Authority	DFCC Bank			5,000.00	14-Feb-19	12-Mar-34				5,000.00
136	National Water Supply & Drainage Board	National Development Bank PLC			4,500.00	25-Jul-17	26-Jul-35				



137	National Water Supply & Drainage Board	National Development Bank PLC		6,500.00	18-Feb-19	26-Jul-35		12,276.25
138	National Water Supply & Drainage Board	National Development Bank PLC		4,000.00	16-Feb-21	26-Jul-35		
139	National Water Supply & Drainage Board	People's Bank		603.00	21-Feb-19	31-Jul-31		387.68
140	Airport & Aviation Services (Sri Lanka) Limited	Hatton National Bank		4,000.00	22-Mar-19	21-Mar-34		4,000.00
141	Road Development Authority	Bank of Ceylon		10,000.00	4-Apr-19	15-Apr-34		
142	Road Development Authority	Bank of Ceylon		5,000.00	7-May-19	15-Apr-34		23,958.33
143	Road Development Authority	Bank of Ceylon		5,000.00	6-Jun-19	15-Apr-34		
144	Road Development Authority	Bank of Ceylon		5,000.00	21-Jun-19	15-Apr-34		
145	Ceylon Petroleum Corporation	China National Chemical Engineering No.14 Constrution Co. Ltd	43.78		26-Jun-19	31-Jan-31	23.63	
146	Sri Lankan Airlines Limited	DB Trustees (Hong Kong) Limited	175.00		26-Jun-19	25-Jun-24	175.00	
147	Ceylon Electricity Board	Industrial And Commercial Bank of China Limited	41.97		2-Jul-19	23-Apr-26	26.53	
148	Ceylon Electricity Board	Bank of Ceylon		5,000.00	24-Feb-20	28-Feb-23		4,880.00
149	Ceylon Electricity Board	People's Bank		10,000.00	26-Mar-20	7-Apr-23		2,300.00
150	Sri Lanka Rupavahini Corporation	Bank of Ceylon		200.00	10-Jun-20	15-Jun-24		106.97



151	National Water Supply & Drainage Board	National Savings Bank		15,000.00	30-Jun-20	15-Jul-35		15,000.00
152	National Water Supply & Drainage Board	Bank of Ceylon		2,500.00	9-Jul-20	15-Jul-35		5,041.77
153	National Water Supply & Drainage Board	Bank of Ceylon		3,351.94	25-Aug-20	15-Jul-35		
154	General Sir John Kotelawala Defence University	National Savings Bank	44.00	26,907.85	23-Jul-20	17-Sep-33		35,463.29
155	National Water Supply & Drainage Board	People's Bank		2,874.69	31-Jul-20	15-Aug-35		1,342.84
156	National Paper Corporation	People's Bank		40.00	22-Oct-20	31-Dec-35		30.00
157	Road Development Authority	National Savings Bank		10,000.00	22-Oct-20	30-Jun-35		10,000.00
158	Ceylon Electricity Board	National Savings Bank		5,000.00	26-Nov-20	15-Dec-28		5,000.00
159	National Water Supply & Drainage Board	National Savings Bank		15,000.00	9-Dec-20	15-Dec-35		15,000.00
160	Road Development Authority	People's Bank		10,000.00	30-Dec-20	31-Dec-35		10,000.00
161	Road Development Authority	Bank of Ceylon		10,000.00	5-Jan-21	01-Jan-36		10,000.00
162	National Water Supply & Drainage Board	Commercial Bank		968.36	20-Jan-21	15-Jul-29		879.57
163	National Water Supply & Drainage Board	Hatton National Bank		6,046.03	10-Feb-21	1-Jul-31		6,046.03
164	National Water Supply & Drainage Board	Hatton National Bank		1,471.36	11-Feb-21	1-Jan-31		1,471.36



165	National Water Supply & Drainage Board	National Savings Bank		710.61	11-Feb-21	31-May-29		710.61
166	Road Development Authority	National Savings Bank		5,000.00	19-Feb-21	20-Feb-36		10,000.00
167	Road Development Authority	National Savings Bank		5,000.00	15-Mar-21	20-Feb-36		
168	Ceylon Electricity Board	National Savings Bank		2,500.00	24-Feb-21	31-Dec-22		625.00
169	Ceylon Electricity Board	People's Bank		6,500.00	3-Mar-21	26-Jun-29		4,231.06
170	Bank of Ceylon & People's Bank	Asian Infrastructure Investment Bank (AIIB)	180.00		21-Mar-21	21-Mar-27	180.00	
171	Road Development Authority	Bank of Ceylon		10,000.00	9-Jun-21	10-Jun-36		10,000.00
172	National Paper Corporation	People's Bank		100.00	25-Jun-21	30-Jun-26		67.51
173	Sri Lanka Insurance Corporation	Sri Lanka Insurance Corporation	12.00		22-Aug-22	24-Sep-23	12.00	
174	Road Development Authority	National Savings Bank		3,250.00	15-Jul-21	15-Jul-36		3,250.00
175	Sri Lankan Airlines Limited	Bank of Ceylon	30.00		4-Jul-22	15-Jul-23		_
176	Sri Lankan Airlines Limited	People's Bank	30.00		4-Jul-22	31-Jul-23		2,444.45
177	Road Development Authority	National Savings Bank		10,000.00	29-Jul-21	30-Jul-36		10,000.00
178	Lanka Coal Company (Pvt) Ltd	People's Bank		13,000.00	1-Sep-21	31-Aug-22		
179	Lanka Coal Company (Pvt) Ltd	People's Bank		7,000.00	1-Feb-22	31-Aug-22		8,452.74
180	Lanka Coal Company (Pvt) Ltd	People's Bank		8,000.00	21-Feb-22	31-Aug-22		
181	Northsea Limited	Sri Lanka Savings Bank		60.00	22-Sep-21	15-May-26		59.33



182	Ceylon Fisheries Corporation	Bank of Ceylon			50.00	28-Sep-21	31-Mar-22		8.62
183	Road Development Authority	National Savings Bank		1	10,000.00	13-Oct-21	11-Oct-36		10,000.00
184	Sri Lanka State Plantation Corporation	People's Bank			100.00	15-Oct-21	15-Oct-22		100.00
185	Sri Lankan Airlines Limited	People's Bank			1,351.90	28-Oct-21	11-Nov-22		1,351.89
186	Sri Lankan Airlines Limited	People's Bank	5.38			28-Oct-21	11-Nov-22	5.38	
187	Road Development Authority	Bank of Ceylon		1	12,950.38	1-Nov-21	1-Nov-36		360.66
188	Ceylon Petroleum Corporation	People's Bank	750.00			5-Nov-21	5-Nov-22	1,082.79	
189	Ceylon Petroleum Corporation	People's Bank	900.00			10-Nov-21	31-Dec-22		
190	Road Development Authority	National Savings Bank		1	11,800.00	9-Nov-21	11-Oct-36		11,800.00
191	Ceylon Petroleum Corporation	Bank of Ceylon	750.00			5-Nov-21	5-Nov-22		
192	Ceylon Petroleum Corporation	Bank of Ceylon	200.00			10-Nov-21	31-Dec-22	1,455.64	67,578.26
193	Ceylon Petroleum Corporation	Bank of Ceylon	700.00			10-Nov-21	31-Dec-22		
194	Road Development Authority	Bank of Ceylon		1	11,000.00	12-Nov-21	25-Jun-35		11,000.00
195	Road Development Authority	Bank of Ceylon		1	14,000.00	12-Nov-21	14-Jul-35		14,000.00
196	Road Development Authority	People's Bank		1	17,000.00	12-Nov-21	15-Jul-35		25,000.00
197	Road Development Authority	People's Bank			8,000.00	12-Nov-21	25-Aug-35		
198	Janatha Estates Development Board	Bank of Ceylon			200.00	25-Nov-21	2-Dec-26		180.31
199	Techno Park Development Company Private Limited	National Savings Bank			750.00	30-Nov-21	29-Nov-26		750.00



200	National Water Supply & Drainage Board	National Savings Bank	2,000.00	2-Dec-21	31-May-36	2,000.00
201	Ceylon Fisheries Corporation	Bank of Ceylon	100.00	3-Dec-21	15-Aug-22	150.00
202	Ceylon Fisheries Corporation	Bank of Ceylon	100.00	29-Dec-21	15-Oct-22	
203	Northsea Limited	Bank of Ceylon	8.63	4-Jan-22	31-Dec-22	8.63
204	Road Development Authority	Bank of Ceylon	1,784.36	10-Jan-22	31-Mar-30	1,433.67
205	Road Development Authority	Bank of Ceylon	2,063.00	10-Jan-22	31-Mar-30	1,604.13
206	Road Development Authority	Bank of Ceylon	2,007.64	10-Jan-22	31-Mar-30	1,565.50
207	Road Development Authority	Bank of Ceylon	315.56	10-Jan-22	31-Mar-34	1,378.00
208	Road Development Authority	Bank of Ceylon	1,413.16	10-Jan-22	31-Mar-32	
209	Road Development Authority	Bank of Ceylon	354.58	10-Jan-22	31-Mar-32	1,473.59
210	Road Development Authority	Bank of Ceylon	1,494.31	10-Jan-22	31-Mar-32	
211	Road Development Authority	Bank of Ceylon	670.75	10-Jan-22	31-Mar-32	3,061.52
212	Road Development Authority	Bank of Ceylon	3,139.25	10-Jan-22	31-Mar-32	
213	Road Development Authority	Bank of Ceylon	385.64	10-Jan-22	31-Mar-32	1,599.96
214	Road Development Authority	Bank of Ceylon	1,636.31	10-Jan-22	31-Mar-32	
215	Road Development Authority	Bank of Ceylon	299.25	10-Jan-22	31-Mar-32	1,330.00
216	Road Development Authority	Bank of Ceylon	1,363.75	10-Jan-22	31-Mar-32	
217	Road Development Authority	Bank of Ceylon	3,330.95	10-Jan-22	31-Mar-32	2,716.93
218	Road Development Authority	Bank of Ceylon	2,173.92	10-Jan-22	31-Mar-32	1,761.35



219	Road Development Authority	Bank of Ceylon		1,253.93	10-Jan-22	31-Mar-34		987.57
220	Road Development Authority	Bank of Ceylon		2,249.99	10-Jan-22	31-Mar-34		1,707.99
221	Road Development Authority	Bank of Ceylon		1,894.95	10-Jan-22	31-Mar-34		1,671.11
222	Road Development Authority	Bank of Ceylon		2,123.65	10-Jan-22	31-Mar-35		1,884.57
223	Road Development Authority	Bank of Ceylon		242.54	10-Jan-22	31-May-35		1,045.18
224	Road Development Authority	Bank of Ceylon		1,567.46	10-Jan-22	31-May-35		
225	Paddy Marketing Board	Bank of Ceylon		500.00	10-Jan-22	15-Jan-22		**
226	STC General Trading Company Ltd.	People's Bank		5,135.09	25-Feb-22	25-Aug-22		822.24
227	Lanka Sathosa Limited	People's Bank		2,241.00	28-Feb-22	31-Dec-22		2,208.01
228	Paddy Marketing Board	People's Bank		760.75	3-Mar-22	15-Feb-23		759.08
229	Lanka Coal Company (Pvt) Ltd	Bank of Ceylon		22,000.00	22-Mar-22	22-Oct-22		**
230	Techno Park Development Company Private Limited	People's Bank		750.00	29-Mar-22	28-Feb-29		750.00
231	State Engineering Corporation	Bank of Ceylon		100.00	30-Mar-22	15-May-23		100.00
232	Urban Development Authority	Bank of Ceylon		2,189.88	21-Apr-22	14-Sep-22		2,189.88
233	Northsea Limited	Bank of Ceylon		30.00	30-May-22	20-May-23		28.77
234	Sri Lankan Airlines Limited	People's Bank	7.50		16-Jun-22	7-May-23		1,387.50
235	Sri Lankan Airlines Limited	Bank of Ceylon	5.00	450.00	16-Jun-22	15-May-23	5.00	450.00
236	Reigenoal Development Bank	Asian Development Bank	50.00		14-Jun-19	31-Dec-22	40.00	



237	Ceylon Electricity Board	Hatton National Bank	12.30				15-Jul-13	-	5.07			
238	Litro Gas Lanka Limited	Bank of Ceylon				8,000.00	8-Sep-22	31-Dec-23				**
239	State Printing Corporation	People's Bank				1,165.00	27-Sep-22	15-Sep-24				955.90
	National Water	China										
240	Supply & Drainage	Development	102.54						35.60			
	Board	Bank										
			5,123.27	164.59	74,397.00	620,758.99			3,793.44	94.00	15,909.75	610,955.37
			369.9103	364.6306	2.5686				369.9103	364.6306	2.5686	
			1,895,152	60,016	191,096	620,759			1,403,231.53	34,273.82	40,865.78	610,955.37
						2,767,022.68						2,089,326.49